## Multi case/carton erectors

CF-600-G2 | Case/carton erector

## Standard technical specifications

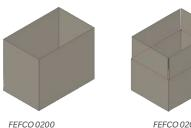
Speed: up to 15 CPM Concept: 2 sizes on demand Board size: Min L320 x W250 x OH150| Max L750 x W500 x OH700 Board magazine capacity: 2400mm Typical board loading height: 600mm Outfeed height: 600mm Sample power consumption: 5Kw, 16A/Ph, 440V, 3 Phase, N&E Air supply: Up to 15 cfm @ 80 psi (6 bar) Net weight: 1250Kg Closure: Hot melt glue Specific components: Rockwell Controls Mainframe: mild steel powder coated

## **Board specification**

Case/Carton Styles: Low/High Walled, Shelf Ready Materials: B-flute, C-flute, E-flute or combination Styles: FEFCO 0200, 0201 and RSC/HSC

## Options

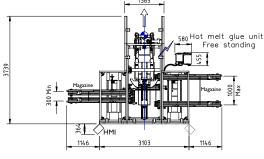
FEFCO board style variants Oversized and undersized case variants

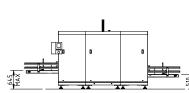


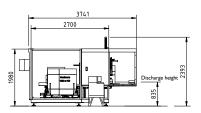


FEFCO 0201

2 sizes on demand









For more information, contact: WestRock Automated Packaging Systems Phone: +44.0.1502.713777 • E-mail: aps.uk@westrock.com • www.linkxpackaging.com